
100% of Actual Size Pad Print (Top and Bottom Print Available)

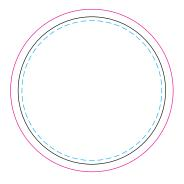




BOTTOM PRINTED AREA


100% of Actual Size
Direct Digital
(Top and Bottom Print Available)





Blue Line = The SIGNIFICANT PRINT AREA (Keep all critical images & text within this box) Black Line = Maximum print area Pink Line = Bleed off to here

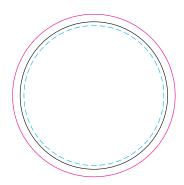
TOP PRINTED AREA



BOTTOM PRINTED AREA


100% of Actual Size
Digital Resin
(Top and Bottom Print Available)





Blue Line = The SIGNIFICANT PRINT AREA (Keep all critical images & text within this box) Black Line = Maximum print area Pink Line = Bleed off to here

TOP PRINTED AREA



BOTTOM PRINTED AREA